## **REPORT TO NZAP COUNCIL, APRIL 2023**

#### From the Administrator

A steady start to the new year with a number of projects to work on, some as outlined in the Honorary Secretary's report. I am continuing to enjoy the diversity of the role and the invaluable support from Catriona! As discussed at the March meeting in 2022, I will include membership graphs to illustrate our membership trends over time, at the first Council meeting of the year. These are included in the report below.

#### Membership

Membership is climbing slowly back after last term's drop and 22 application packs have been sent out to prospective members since September 2022.

#### **Scanning Forum**

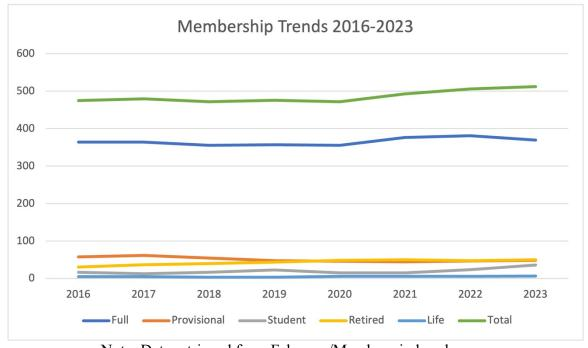
Forum Volumes 1-12 are now available on the Tuwhera website with 3 Forums still to be scanned and uploaded.

#### Membership

(Note: Statistics do not include non-financial members or correspondents)

Type of	As at 21	As at 21.02.2022		As at 02.6.2022		As at 07.9.2022		As at 02.03.23	
membership	No of members	%	No of members	%	No of members	%	No of members	%	
Full	381	75.3	373	72.4	367	72.8	370	72.3	
Provisional	47	9.3	49	9.5	48	9.5	49	9.6	
Student	24	4.7	29	5.6	32	6.3	36	7.0	
Retired	48	9.5	58	11.2	50	9.9	50	9.8	
Life	6	1.2	6	1.2	7	1.4	7	1.4	
Total	506		515		504		512		

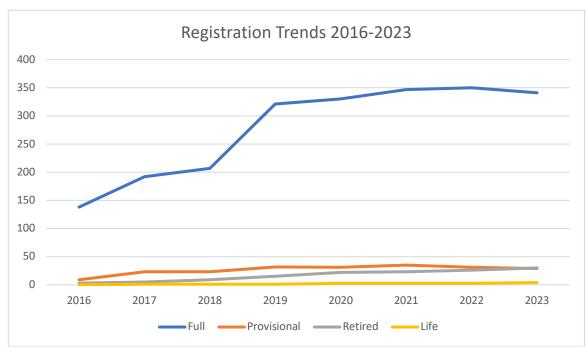
An overall increase in 8 members from last September, the biggest increase in the Student membership group with 4 members. This is the largest group of students we have had on record.



## Number of members who have come in via registration

Type of As at 2		.02.2022	As at 02.06.2022		As at 07.09.2022		As at 02.03.23	
membership	No. reg'd members	% of all members	No. reg'd members	% of all members	No. reg'd members	% of all members	No. reg'd members	% of all members
Full	350	72.6	342	66.4	338	67.1	341	66.6
Provisional	31	6.4	31	6.0	28	5.6	29	5.7
Retired	26	5.4	33	6.4	31	6.2	30	5.9
Life	3	0.6	3	0.6	4	0.8	4	0.8
Total	410/ 482	85.1	409/ 515	79.4	401/ 504	80.0	404/ 512	78.9

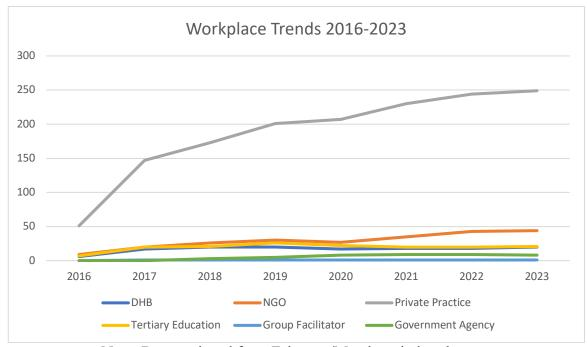
404 members are registered, 108 are not registered (including 36 students).



## Number of members at different types of workplaces

Type of	As at 21.02.2022		As at 02	As at 02.06.2022		As at 07.09.2022		2.03.23
workplace	No of	% of all	No of	% of all	No of	% of all	No of	% of all
	members	members	members	members	members	members	members	members
DHB	18	3.6	19	3.7	18	3.6	20	3.9
NGO	43	8.5	42	8.2	43	8.5	44	8.6
Private practice	244	48.2	247	48.0	248	49.2	249	48.6
Tertiary	20	4.0	21	4.1	22	4.4	21	4.1
education								
Group facilitator	1	0.2	1	0.2	1	0.2	1	0.2
Govt agency	9	1.8	8	1.6	8	1.6	8	1.6
<b>Total responses</b>	269/	53.2	285/	55.3	274/	54.4	277/	54.1
received	506		515		504		512	

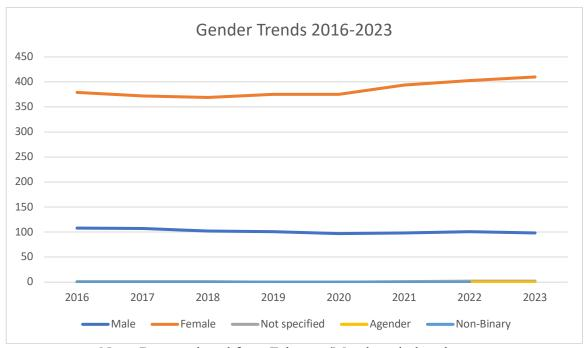
66 members identified with more than one workplace category. The majority of members who responded work in private practice. 54.1% of members have responded to this question.



**Gender Statistics in the Association** 

Gender balance	As at 21.02.22		As at 02.06.2022		As at 07.09.2022		As at 02.03.23	
	No of	% of all	No of	% of all	No of	% of all	No of	% of all
	members	members	members	members	members	members	members	members
Male	101	20.0	100	19.4	96	19.0	98	19.1
Full	73	14.4	69	13.4	67	13.3	67	13.1
Provisional	7	1.4	7	1.4	9	1.8	10	2.0
Student	6	1.2	5	1.0	6	1.2	6	1.8
Retired	12	2.4	16	3.1	10	2.0	11	2.1
Life	3	0.6	3	0.6	4	0.8	4	0.8
Female	403	79.6	412	80.0	406	80.6	410	80.1
Full	308	60.9	304	59.0	300	59.5	303	59.2
Provisional	39	7.7	41	8.0	38	7.5	38	7.4
Student	17	3.4	22	4.2	25	5.0	29	5.7
Retired	36	7.1	42	8.2	40	7.9	39	7.6
Life	3	0.6	3	0.6	3	0.6	3	0.6
Non-binary/	2	0.4	3	0.6	2	0.4	2	0.4
no response								
Total	506		515		504		512	

Numbers remain stable at around an 80/20 split between women and men in the Association.

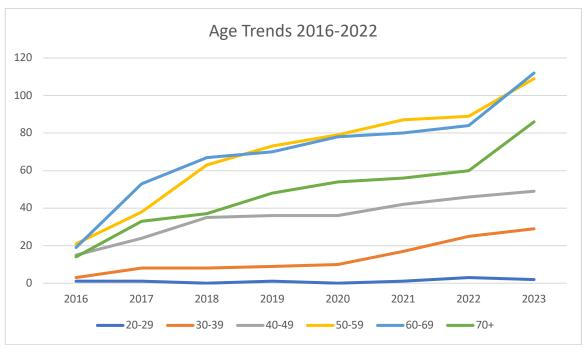


### Number of members in each age band

Age of	As at 21.02.2022		As at 02	As at 02.06.2022		As at 07.09.2022		As at 02.03.23	
members	No of	% of all	No of	% of all	No of	% of all	No of	% of all	
	members	members	members	members	members	members	members	members	
20-29	3	0.6	3	0.6	3	0.6	2	0.4	
30-39	25	4.9	26	5.0	28	5.6	29	5.7	
40-49	46	9.1	44	8.5	46	9.1	49	9.6	
50-59	89	17.6	93	18.1	94	18.7	109	21.3	
60-69	84	16.6	84	16.3	81	16.1	112	21.9	
70+	60	11.9	64	12.4	61	12.1	86	16.8	
<b>Total responses</b>	307/	60.7	314/	60.9	313/	62.1	387/	75.6	
received	506		515		504		512		

Late last year, members who did not supply their DOB were contacted and this is why there is an increase of responses from 313 in September, 2022 to 387 in March, 2023. Previously, members were not required to give this information and that is why many of those with no response are long-time members. Some wished to not disclose this information. The current application form that goes out to all prospective members has a DOB field.

If these figures are representative of the membership as a whole, most of our members are between 50 and 70 years old. With around 16% being under 50, and around 16% being over 70 years old.

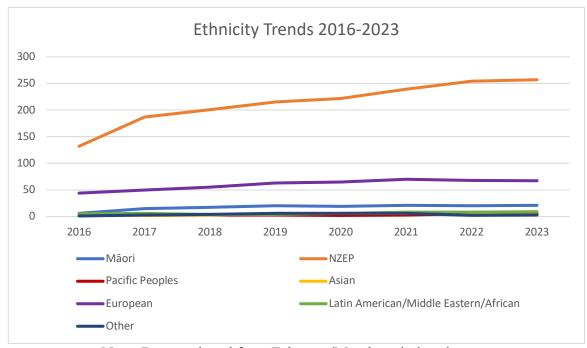


## Ethnicity statistics in the association

Ethnicity	As at 21.02.2022		As at 02.06.2022		As at 07.09.2022		As at 02.03.23	
	No of	% of all	No of	% of all	No of	% of all	No of	% of all
	members	members	members	members	members	members	members	members
NZ European/	254	50.2	262	50.8	255	50.6	257	50.2
Pakeha								
European	68	13.4	65	12.6	65	12.9	67	13.1
Māori	20	4.0	21	4.1	21	4.2	21	4.1
Pacific Peoples	5	1.0	5	1.0	6	1.2	6	1.2
Asian	7	1.4	7	1.4	9	1.8	9	1.8
Middle Eastern/	8	1.6	8	1.6	9	1.8	9	1.8
Latin American/								
African								
Other	2	0.4	3	0.6	4	0.8	3	0.6
Total	302/506	59.7	340/	66.0	337/	66.9	339/	66.2
responses			515		504		512	

35 members identified with more than one category of ethnicity.

66.2% of members responded to this question.



# **Application packs sent out**

Type of application	Up to	Up to	Up to	Up to
	21.02.2022	02.06.2022	07.09.2022	02.03.23
Full Membership	1	9	4	8
Provisional Membership with Interim	4	1	0	4
Registration				
Provisional Membership intending ACP	2	4	3	3
Student Membership	7	10	3	7
Retired Membership (new)	0	0	0	0
Total	14	24	10	22

Finally, thanks to Council for the support and guidance they give and for all the mahi they do for the good of the Association.

Ngā mihi nui, Luisa Maloni Administrator